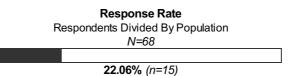




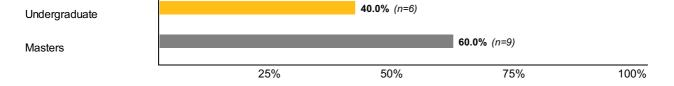
Response Rate Summary



Population By Degree Level



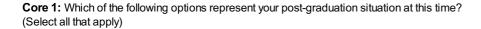
Respondents By Degree Level



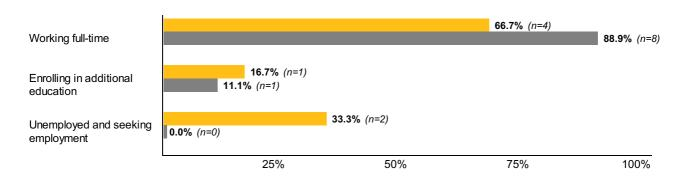




General Outcomes











General Outcomes

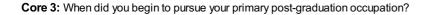
Core 2: Which of the options above would you identify as your primary status post-graduation?

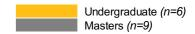
	Undergraduate <i>n</i> =6	Masters n=9
Working full-time	66.7% (n=4)	88.9% (n=8)
Enrolling in additional education	0.0% (n=0)	11.1% (n=1)
Unemployed and seeking employment	33.3% (n=2)	0.0% (n=0)

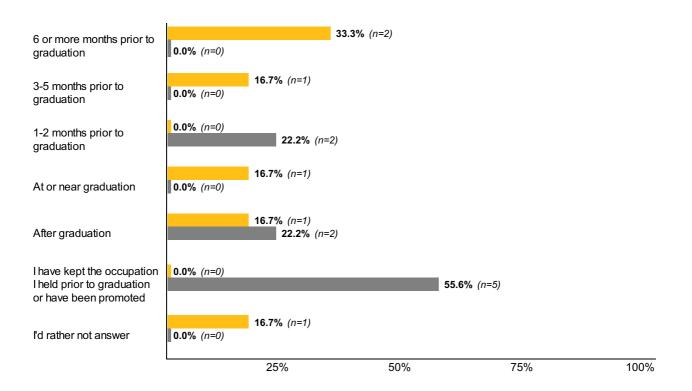




General Outcomes



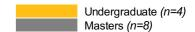


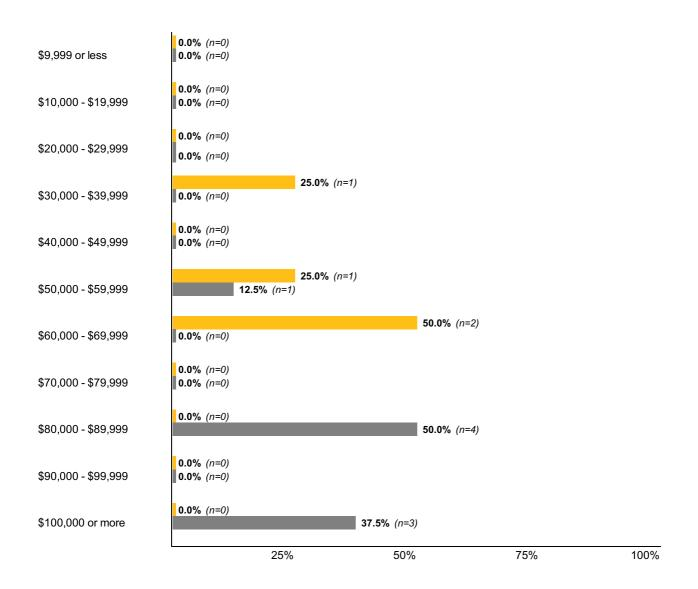






Core 5: Please enter your expected total annual income, and if applicable, guaranteed bonus(es) below.





Overall median income: \$81,000

Median income for *Undergraduate* students: \$60,000

Median income for Masters students: \$85,000

To protect respondent confidentiality, median incomes have been rounded to the nearest \$500 interval.





Core 6: Which of the following best describes your occupation?

	Undergraduate n=4	Masters n=8
Employed by an organization	75.0% (n=3)	100.0% (n=8)
Employed in any other work category	25.0% (n=1)	0.0% (n=0)





Core 7: Do you/will you hold more than one paid position?

	Undergraduate n=4	Masters n=8
No	100.0% (n=4)	100.0% (n=8)





Occupation: Industry

Core 9 & Core 13: Which of the following best describes the industry and job function of the occupation you do/will hold?

	Undergraduate <i>n</i> =4	Masters n=8
Mining & Metals	25.0% (n=1)	25.0% (n=2)
Government / Public Administration	25.0% (n=1)	25.0% (n=2)
Other / Unspecified	0.0% (n=0)	12.5% (n=1)
Manufacturing	0.0% (n=0)	12.5% (n=1)
Information Technology	25.0% (n=1)	0.0% (n=0)
Engineering	0.0% (n=0)	12.5% (n=1)
Construction	25.0% (n=1)	0.0% (n=0)
Agriculture	0.0% (n=0)	12.5% (n=1)





Occupation: Job Function

Core 9 & Core 13: Which of the following best describes the industry and job function of the occupation you do/will hold?

	Undergraduate n=4	Masters n=8
Engineering	75.0% (n=3)	37.5% (n=3)
Management	0.0% (n=0)	37.5% (n=3)
Other	0.0% (n=0)	25.0% (n=2)
Analyst	25.0% (n=1)	0.0% (n=0)





Core 10 & Core 14: Please enter the location of your occupation.

	Undergraduate n=3	Masters n=7
MT	66.7% (n=2)	28.6% (n=2)
IL	0.0% (n=0)	28.6% (n=2)
со	0.0% (n=0)	14.3% (n=1)
WA	0.0% (n=0)	14.3% (n=1)
MN	33.3% (n=1)	0.0% (n=0)
IA	0.0% (n=0)	14.3% (n=1)





Core 15: Which of these best describes your primary reason for being unemployed or not seeking employment?

	Undergraduate n=2	Masters n=0
Unable to find employment related to career goals or area of study	50.0% (n=1)	0.0% (n=0)
Unable to find any employment	50.0% (n=1)	0.0% (n=0)





Core 16: Have you received any offers for employment that you did not accept?

	Undergraduate n=2	Masters n=0
No	50.0% (n=1)	0.0% (n=0)
Yes	50.0% (n=1)	0.0% (n=0)





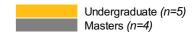
Core 17: Which of these best describe your reason(s) for not accepting your offer(s)? (Select all that apply)

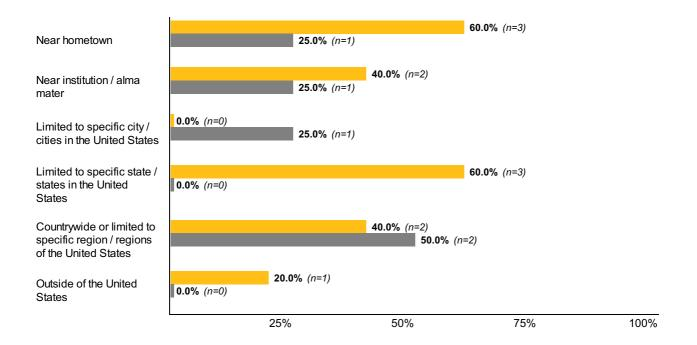
	Undergraduate n=1	Masters n=0
Position had insufficient level of pay	100.0% (n=1)	0.0% (n=0)





Core 18: Where geographically did you look when searching for your post-graduation occupation? (Select all that apply)









Additional Education Enrollment

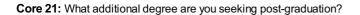
Core 20: Please answer each of the items below concerning the additional education you are pursuing.

	Undergraduate n=1	Masters n=0
Engineering	100.0% (n=1)	0.0% (n=0)





Additional Education Enrollment





Master of Science



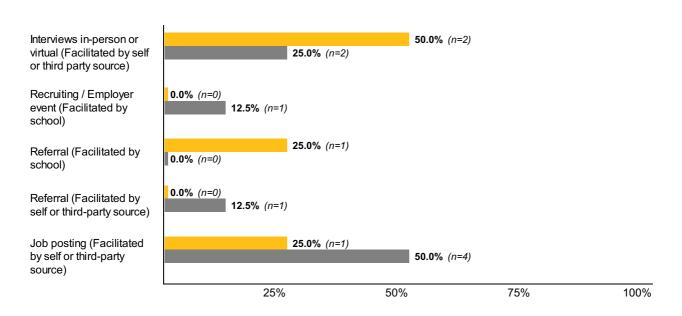
The **Outcomes** Survey



Engagement

Engagement 47: Please indicate the primary job search activity that led to the job you accepted or hold. (Select one)





The **Outcomes** Survey....



Engagement

Engagement 48: How helpful did you find each of these resources when searching for an occupation?

	Undergraduate n=6	Masters n=8
Career Center Staff = Very Helpful	0.0% (n=0)	37.5% (n=3)
Career Center Staff = Helpful	16.7% (n=1)	12.5% (n=1)
Career Center Staff = Neither Helpful nor Unhelpful	0.0% (n=0)	0.0% (n=0)
Career Center Staff = Unhelpful	0.0% (n=0)	0.0% (n=0)
Career Center Staff = Very Unhelpful	33.3% (n=2)	0.0% (n=0)
Career Center Staff = I have never used this resource	50.0% (n=3)	50.0% (n=4)
Career Center Services = Very Helpful	0.0% (n=0)	37.5% (n=3)
Career Center Services = Helpful	16.7% (n=1)	12.5% (n=1)
Career Center Services = Neither Helpful nor Unhelpful	0.0% (n=0)	0.0% (n=0)
Career Center Services = Unhelpful	0.0% (n=0)	0.0% (n=0)
Career Center Services = Very Unhelpful	33.3% (n=2)	0.0% (n=0)
Career Center Services = I have never used this resource	50.0% (n=3)	50.0% (n=4)
Departmental Faculty / Staff / Services = Very Helpful	0.0% (n=0)	37.5% (n=3)
Departmental Faculty / Staff / Services = Helpful	16.7% (n=1)	0.0% (n=0)
Departmental Faculty / Staff / Services = Neither Helpful nor Unhelpful	0.0% (n=0)	12.5% (n=1)
Departmental Faculty / Staff / Services = Unhelpful	0.0% (n=0)	0.0% (n=0)
Departmental Faculty / Staff / Services = Very Unhelpful	33.3% (n=2)	0.0% (n=0)
Departmental Faculty / Staff / Services = I have never used this resource	50.0% (n=3)	50.0% (n=4)
Other Faculty / Staff / Services = Very Helpful	0.0% (n=0)	25.0% (n=2)
Other Faculty / Staff / Services = Helpful	33.3% (n=2)	12.5% (n=1)

Other Faculty / Staff / Services = Neither Helpful nor Unhelpful	0.0% (n=0)	12.5% (n=1)
Other Faculty / Staff / Services = Unhelpful	0.0% (n=0)	0.0% (n=0)
Other Faculty / Staff / Services = Very Unhelpful	16.7% (n=1)	0.0% (n=0)
Other Faculty / Staff / Services = I have never used this resource	50.0% (n=3)	50.0% (n=4)
Academic Advising Staff / Services = Very Helpful	0.0% (n=0)	25.0% (n=2)
Academic Advising Staff / Services = Helpful	16.7% (n=1)	12.5% (n=1)
Academic Advising Staff / Services = Neither Helpful nor Unhelpful	0.0% (n=0)	12.5% (n=1)
Academic Advising Staff / Services = Unhelpful	16.7% (n=1)	0.0% (n=0)
Academic Advising Staff / Services = Very Unhelpful	16.7% (n=1)	0.0% (n=0)
Academic Advising Staff / Services = I have never used this resource	50.0% (n=3)	50.0% (n=4)
Alumni = Very Helpful	0.0% (n=0)	12.5% (n=1)
Alumni = Helpful	0.0% (n=0)	25.0% (n=2)
Alumni = Neither Helpful nor Unhelpful	33.3% (n=2)	0.0% (n=0)
Alumni = Unhelpful	0.0% (n=0)	0.0% (n=0)
Alumni = Very Unhelpful	16.7% (n=1)	0.0% (n=0)
Alumni = I have never used this resource	50.0% (<i>n</i> =3)	62.5% (n=5)
Family Members = Very Helpful	16.7% (n=1)	12.5% (n=1)
Family Members = Helpful	16.7% (n=1)	12.5% (n=1)
Family Members = Neither Helpful nor Unhelpful	0.0% (n=0)	12.5% (n=1)
Family Members = Unhelpful	0.0% (n=0)	0.0% (n=0)
Family Members = Very Unhelpful	33.3% (n=2)	0.0% (n=0)
Family Members = I have never used this resource	33.3% (n=2)	62.5% (n=5)
Bosses / Co-workers / Supervisors = Very Helpful	0.0% (n=0)	25.0% (n=2)
Bosses / Co-workers / Supervisors = Helpful	0.0% (n=0)	37.5% (n=3)
Bosses / Co-workers / Supervisors = Neither Helpful nor Unhelpful	16.7% (n=1)	0.0% (n=0)
Bosses / Co-workers / Supervisors = Unhelpful	16.7% (n=1)	0.0% (n=0)
Bosses / Co-workers / Supervisors = Very Unhelpful	33.3% (n=2)	0.0% (n=0)
Bosses / Co-workers / Supervisors = I have never used this resource	33.3% (n=2)	37.5% (n=3)

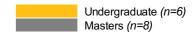
Professional Contacts / Organizations = Very Helpful	0.0% (n=0)	37.5% (n=3)
Professional Contacts / Organizations = Helpful	0.0% (n=0)	25.0% (n=2)
Professional Contacts / Organizations = Neither Helpful nor Unhelpful	33.3% (n=2)	12.5% (n=1)
Professional Contacts / Organizations = Unhelpful	0.0% (n=0)	0.0% (n=0)
Professional Contacts / Organizations = Very Unhelpful	16.7% (n=1)	0.0% (n=0)
Professional Contacts / Organizations = I have never used this resource	50.0% (n=3)	25.0% (n=2)
Peers = Very Helpful	16.7% (n=1)	25.0% (<i>n</i> =2)
Peers = Helpful	0.0% (n=0)	25.0% (<i>n</i> =2)
Peers = Neither Helpful nor Unhelpful	0.0% (n=0)	0.0% (n=0)
Peers = Unhelpful	16.7% (n=1)	0.0% (n=0)
Peers = Very Unhelpful	16.7% (n=1)	0.0% (n=0)
Peers = I have never used this resource	50.0% (n=3)	50.0% (n=4)

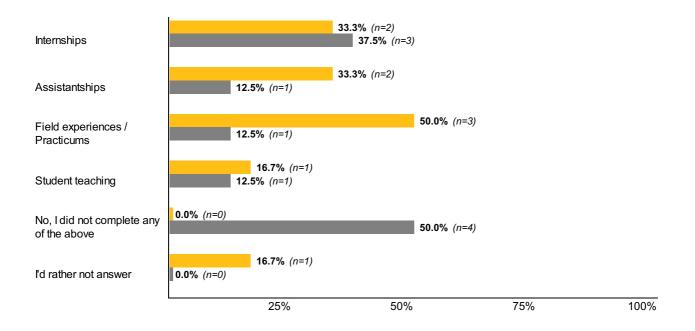




Engagement

Experiential 49: Did you complete any of the following while working on your degree? (Select all that apply)





The **Outcomes** Survey.....



Internships

Experiential 51: How many internships did you complete?

	Undergraduate n=2	Masters n=3
1	100.0% (n=2)	33.3% (n=1)
2	0.0% (n=0)	66.7% (n=2)
3	0.0% (n=0)	0.0% (n=0)
4	0.0% (n=0)	0.0% (n=0)
5	0.0% (n=0)	0.0% (n=0)
More than 5	0.0% (n=0)	0.0% (n=0)





Experiential 52: Please indicate if these experiences were full or part-time. (Select all that apply)

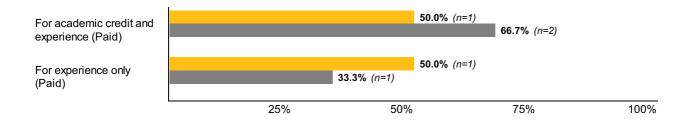
	Undergraduate n=2	Masters n=3
Full-time	50.0% (n=1)	100.0% (n=3)
Part-time	50.0% (n=1)	0.0% (n=0)





Experiential 53: What types of internships did you complete? (Select all that apply)



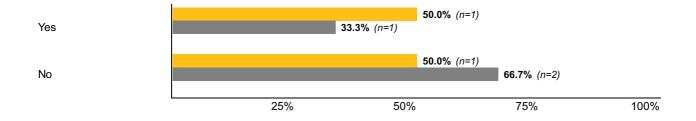








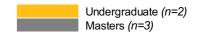


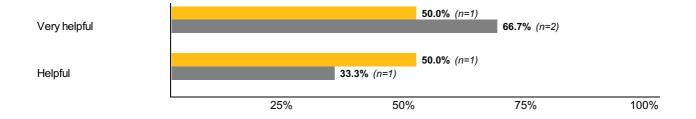






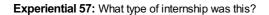
Experiential 55: Overall, how helpful were your internships in preparing you for the workplace/your career?







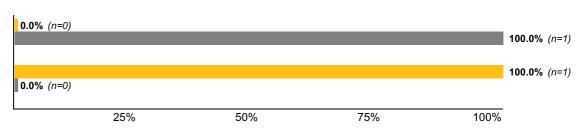






For academic credit and experience (Paid)

For experience only (Paid)







Experiential 72: How many assistantships did you complete?

	Undergraduate n=2	Masters n=1
1	50.0% (n=1)	0.0% (n=0)
2	50.0% (n=1)	100.0% (n=1)
3	0.0% (n=0)	0.0% (n=0)
4	0.0% (n=0)	0.0% (n=0)
5	0.0% (n=0)	0.0% (n=0)
More than 5	0.0% (n=0)	0.0% (n=0)





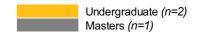
Experiential 73: Please indicate if these experiences were full or part-time. (Select all that apply)

	Undergraduate n=2	Masters n=0
Part-time	100.0% (n=2)	0.0% (n=0)

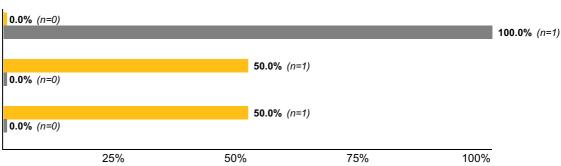




Experiential 74: What types of assistantships did you complete? (Select all that apply)





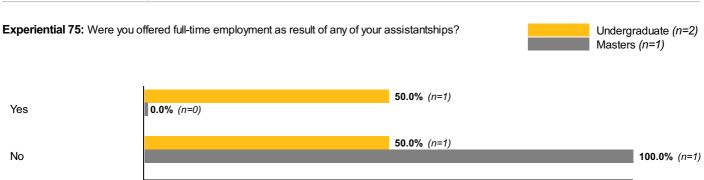






100%

Assistantships



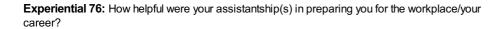
50%

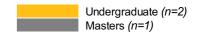
75%

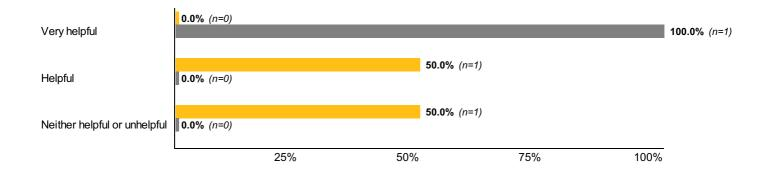
25%





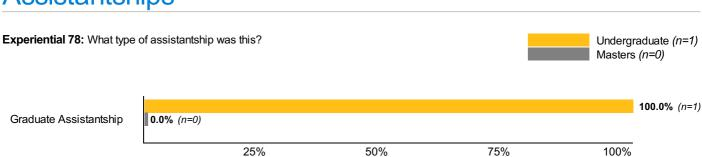
















Field Experience / Practicum

Experiential 79: How many field experiences or practicums did you complete?

	Undergraduate n=2	Masters n=1
1	0.0% (n=0)	100.0% (n=1)
2	50.0% (n=1)	0.0% (n=0)
3	0.0% (n=0)	0.0% (n=0)
4	0.0% (n=0)	0.0% (n=0)
5	0.0% (n=0)	0.0% (n=0)
More than 5	50.0% (n=1)	0.0% (n=0)





Field Experience / Practicum

Experiential 80: Please indicate if these experiences were full or part-time. (Select all that apply)

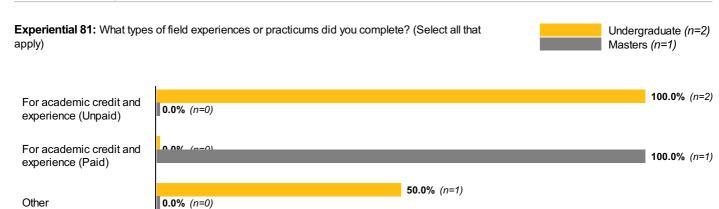
	Undergraduate n=2	Masters n=1
Part-time	100.0% (n=2)	0.0% (n=0)
Full-time	0.0% (n=0)	100.0% (n=1)





100%

Field Experience / Practicum



50%

25%

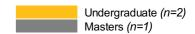
75%

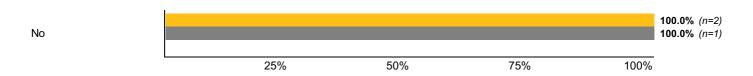




Field Experience / Practicum

Experiential 82: Were you offered full-time employment as result of any of your field experiences or practicums?





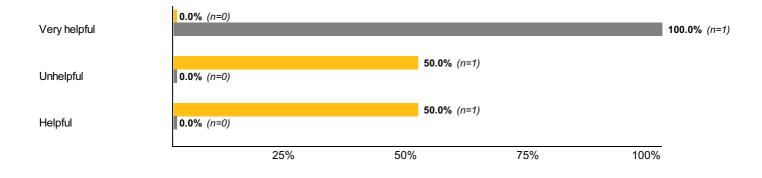




Field Experience / Practicum

Experiential 83: How helpful were your field experiences or practicums in preparing you for the workplace/your career?









Student Teaching

Experiential 94: Please indicate if this experience was full or part-time. (Select all that apply)

	Undergraduate n=1	Masters n=1
Part-time	100.0% (n=1)	100.0% (n=1)





Student Teaching: Grade Level

Experiential 95: Please indicate the grade you taught and whether the school was public or private.

	Undergraduate n=1	Masters n=0
Pre-K	0.0% (n=0)	0.0% (n=0)
Kindergarten	0.0% (n=0)	0.0% (n=0)
1st	0.0% (n=0)	0.0% (n=0)
2nd	0.0% (n=0)	0.0% (n=0)
3rd	0.0% (n=0)	0.0% (n=0)
4th	0.0% (n=0)	0.0% (n=0)
5th	0.0% (n=0)	0.0% (n=0)
6th	0.0% (n=0)	0.0% (n=0)
7th	0.0% (n=0)	0.0% (n=0)
8th	0.0% (n=0)	0.0% (n=0)
9th	0.0% (n=0)	0.0% (n=0)
10th	0.0% (n=0)	0.0% (n=0)
11th	0.0% (n=0)	0.0% (n=0)
12th	0.0% (n=0)	0.0% (n=0)
Non-grade level	0.0% (n=0)	0.0% (n=0)
More than one grade level (Multiple positions)	0.0% (n=0)	0.0% (n=0)
Other	100.0% (n=1)	0.0% (n=0)





Student Teaching: Public/Private/Charter

Experiential 95: Please indicate the grade you taught and whether the school was public or private.

	Undergraduate n=1	Masters n=0
Public	100.0% (n=1)	0.0% (n=0)





Student Teaching

Experiential 96: Were you offered full-time employment as result of your student teaching experience?

	Undergraduate n=1	Masters n=1
No	100.0% (n=1)	100.0% (n=1)





Student Teaching

Experiential 97: How helpful was your student teaching experience in preparing you for the workplace/your career?



Unhelpful

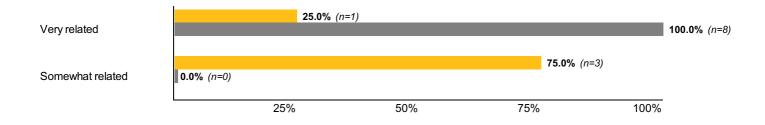






Satisfaction 105: How related is your primary post-graduation occupation to your program/area of study?



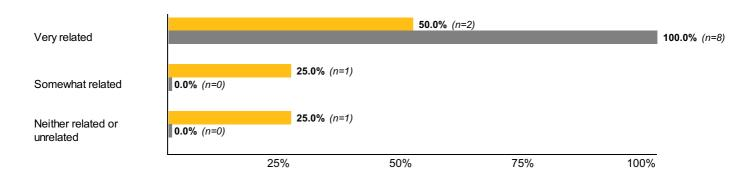






Satisfaction 106: How related is your primary post-graduation occupation to your career goals?

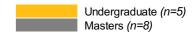


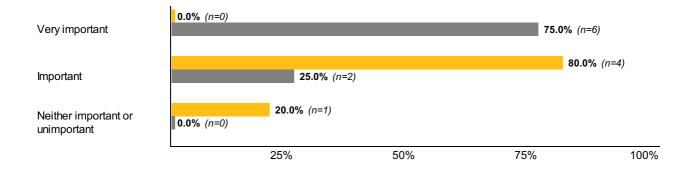






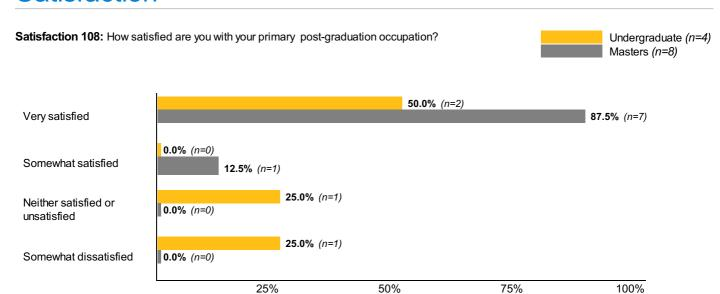
Satisfaction 107: How important to you is it that your primary post-graduation occupation or career is related to your program/area of study?















Motivation

Motivation 109: Which of these best describes your situation before beginning the degree you recently completed? (Select all that apply)

	Undergraduate n=5	Masters <i>n</i> =8
Working full-time	60.0% (<i>n</i> =3)	87.5% (n=7)
Recently completed high school or GED	40.0% (n=2)	0.0% (n=0)
Other	20.0% (n=1)	0.0% (n=0)
Recently completed post-secondary education	20.0% (n=1)	0.0% (n=0)
Unemployed and seeking employment	20.0% (n=1)	0.0% (n=0)
Working part-time	0.0% (n=0)	12.5% (n=1)





Motivation

Motivation 110: What was your primary motivation when beginning the degree you recently completed?

	Undergraduate n=5	Masters n=8
Personal enrichment	20.0% (n=1)	50.0% (n=4)
Employment opportunities	0.0% (n=0)	25.0% (n=2)
Job satisfaction	20.0% (n=1)	12.5% (n=1)
Income potential	40.0% (n=2)	0.0% (n=0)
Professional prestige	0.0% (n=0)	12.5% (n=1)
Other	20.0 % (n=1)	0.0% (n=0)

The **Outcomes** Survey.....



Motivation

Motivation 111: What was your primary motivation when finishing the degree you recently completed?

	Undergraduate n=5	Masters n=8
Employment opportunities	20.0% (n=1)	50.0% (n=4)
Job satisfaction	40.0 % (<i>n</i> =2)	12.5% (n=1)
Professional prestige	20.0 % (n=1)	12.5% (n=1)
Impact on society	0.0% (n=0)	25.0% (n=2)
Other	20.0 % (n=1)	0.0% (n=0)

The **Outcomes** Survey....



Motivation

Motivation 112: How helpful was your degree in allowing you to affect each of the following outcomes? Please rate each option from "Very Unhelpful" to "Very Helpful."

	Undergraduate n=5	Masters n=8
Employment opportunities = Very Helpful	20.0% (n=1)	75.0% (n=6)
Employment opportunities = Helpful	40.0% (n=2)	25.0% (n=2)
Employment opportunities = Neither Helpful nor Unhelpful	0.0% (n=0)	0.0% (n=0)
Employment opportunities = Unhelpful	0.0% (n=0)	0.0% (n=0)
Employment opportunities = Very Unhelpful	40.0% (n=2)	0.0% (n=0)
Employment opportunities = Have not yet formed opinion	0.0% (n=0)	0.0% (n=0)
Impact on society = Very Helpful	0.0% (n=0)	50.0% (n=4)
Impact on society = Helpful	60.0% (n=3)	37.5% (n=3)
Impact on society = Neither Helpful nor Unhelpful	0.0% (n=0)	12.5% (n=1)
Impact on society = Unhelpful	0.0% (n=0)	0.0% (n=0)
Impact on society = Very Unhelpful	40.0% (n=2)	0.0% (n=0)
Impact on society = Have not yet formed opinion	0.0% (n=0)	0.0% (n=0)
Income potential = Very Helpful	20.0% (n=1)	62.5% (n=5)
Income potential = Helpful	60.0% (n=3)	37.5% (n=3)
Income potential = Neither Helpful nor Unhelpful	0.0% (n=0)	0.0% (n=0)
Income potential = Unhelpful	0.0% (n=0)	0.0% (n=0)
Income potential = Very Unhelpful	20.0% (n=1)	0.0% (n=0)
Income potential = Have not yet formed opinion	0.0% (n=0)	0.0% (n=0)
Job satisfaction = Very Helpful	20.0% (n=1)	37.5% (n=3)
Job satisfaction = Helpful	20.0% (n=1)	50.0% (n=4)

Job satisfaction = Neither Helpful nor Unhelpful	20.0% (n=1)	12.5% (n=1)
Job satisfaction = Unhelpful	0.0% (n=0)	0.0% (n=0)
Job satisfaction = Very Unhelpful	40.0% (n=2)	0.0% (n=0)
Job satisfaction = Have not yet formed opinion	0.0% (n=0)	0.0% (n=0)
Personal enrichment = Very Helpful	20.0% (n=1)	75.0% (n=6)
Personal enrichment = Helpful	0.0% (n=0)	12.5% (n=1)
Personal enrichment = Neither Helpful nor Unhelpful	40.0% (n=2)	12.5% (n=1)
Personal enrichment = Unhelpful	20.0% (n=1)	0.0% (n=0)
Personal enrichment = Very Unhelpful	20.0% (n=1)	0.0% (n=0)
Personal enrichment = Have not yet formed opinion	0.0% (n=0)	0.0% (n=0)
Professional prestige = Very Helpful	20.0% (n=1)	50.0% (n=4)
Professional prestige = Helpful	0.0% (n=0)	37.5% (n=3)
Professional prestige = Neither Helpful nor Unhelpful	40.0% (n=2)	12.5% (n=1)
Professional prestige = Unhelpful	20.0% (n=1)	0.0% (n=0)
Professional prestige = Very Unhelpful	20.0% (n=1)	0.0% (n=0)
Professional prestige = Have not yet formed opinion	0.0% (n=0)	0.0% (n=0)