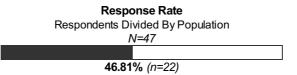
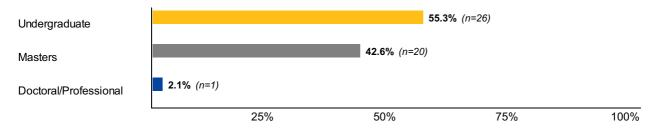




Response Rate Summary



Population By Degree Level



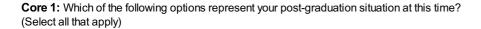
Respondents By Degree Level



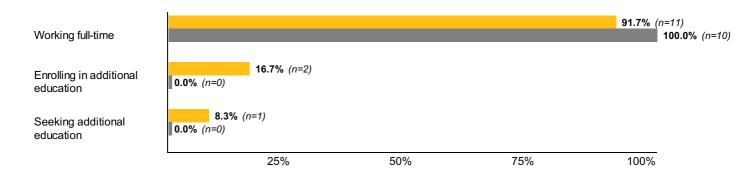




General Outcomes











General Outcomes

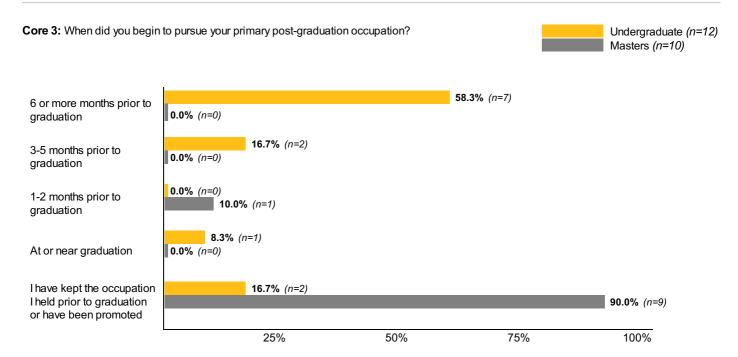
Core 2: Which of the options above would you identify as your primary status post-graduation?

	Undergraduate n=12	Masters n=10
Working full-time	83.3% (n=10)	100.0% (n=10)
Enrolling in additional education	8.3% (n=1)	0.0% (n=0)
Seeking additional education	8.3% (n=1)	0.0% (n=0)





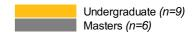
General Outcomes

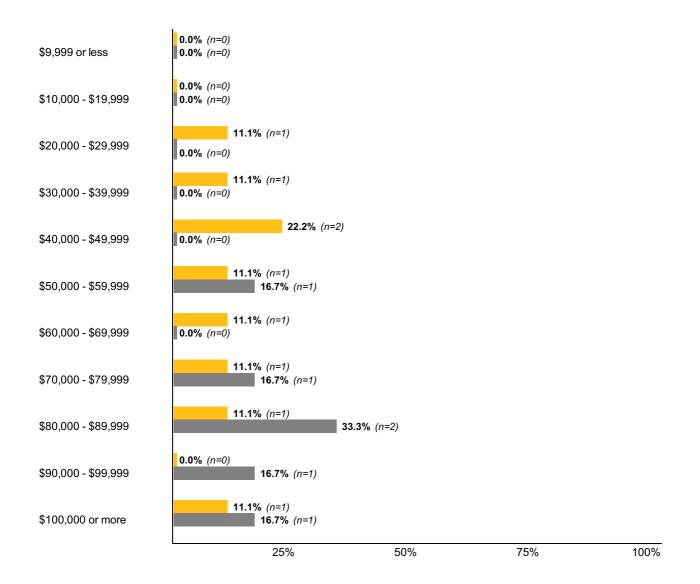






Core 5: Please enter your expected total annual income, and if applicable, guaranteed bonus(es) below.





Overall median income: \$71,000

Median income for Undergraduate students: \$55,000

Median income for Masters students: \$82,000

To protect respondent confidentiality, median incomes have been rounded to the nearest \$500 interval.





Core 6: Which of the following best describes your occupation?

	Undergraduate n=11	Masters n=9
Employed by an organization	90.9% (n=10)	100.0% (n=9)
Employed in any other work category	9.1% (n=1)	0.0% (n=0)





Core 7: Do you/will you hold more than one paid position?

	Undergraduate n=11	Masters n=9
Yes	9.1% (n=1)	0.0% (n=0)
No	90.9% (n=10)	100.0% (n=9)





Occupation: Industry

Core 9 & Core 13: Which of the following best describes the industry and job function of the occupation you do/will hold?

	Undergraduate n=11	Masters n=7
Environment	9.1% (n=1)	28.6% (n=2)
Mining & Metals	18.2% (<i>n</i> =2)	14.3% (n=1)
Government / Public Administration	0.0% (n=0)	42.9% (n=3)
Engineering	9.1% (n=1)	0.0% (n=0)
Healthcare / Health Services	9.1% (n=1)	0.0% (n=0)
Energy	9.1% (n=1)	0.0% (n=0)
Accounting	9.1% (n=1)	0.0% (n=0)
Human Resources	9.1% (n=1)	0.0% (n=0)
Automotive	9.1% (n=1)	0.0% (n=0)
Aerospace	0.0% (n=0)	14.3 % (n=1)
Oil & Gas	9.1% (n=1)	0.0% (n=0)
Advertising	9.1% (n=1)	0.0% (n=0)





Occupation: Job Function

Core 9 & Core 13: Which of the following best describes the industry and job function of the occupation you do/will hold?

	Undergraduate n=11	Masters n=6
Engineering	36.4% (n=4)	0.0% (n=0)
Other	0.0% (n=0)	66.7% (n=4)
Healthcare / Health Services	9.1% (n=1)	16.7% (n=1)
Consulting	9.1% (n=1)	0.0% (n=0)
Analyst	9.1% (n=1)	0.0% (n=0)
Not Specified	0.0% (n=0)	16.7% (n=1)
Accounting / Auditing	9.1% (n=1)	0.0% (n=0)
Human Resources	9.1% (n=1)	0.0% (n=0)
Sales	9.1% (n=1)	0.0% (n=0)
Account Management / Planning	9.1% (n=1)	0.0% (n=0)



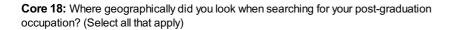


Core 10 & Core 14: Please enter the location of your occupation.

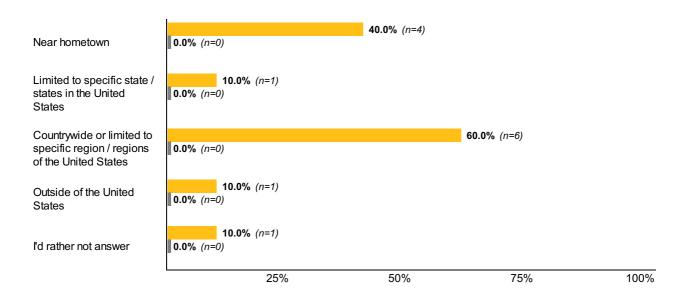
	Undergraduate n=11	Masters n=7
MT	27.3% (n=3)	0.0% (n=0)
ND	18.2% (n=2)	0.0% (n=0)
NV	9.1% (n=1)	14.3% (n=1)
Other	18.2% (n=2)	0.0% (n=0)
WA	0.0% (n=0)	28.6% (n=2)
WY	9.1% (n=1)	0.0% (n=0)
со	9.1% (n=1)	0.0% (n=0)
TN	0.0% (n=0)	14.3% (n=1)
CA	0.0% (n=0)	14.3% (n=1)
UT	9.1% (n=1)	0.0% (n=0)
LA	0.0% (n=0)	14.3% (n=1)
AR	0.0% (n=0)	14.3% (n=1)















Additional Education Enrollment

Core 20: Please answer each of the items below concerning the additional education you are pursuing.

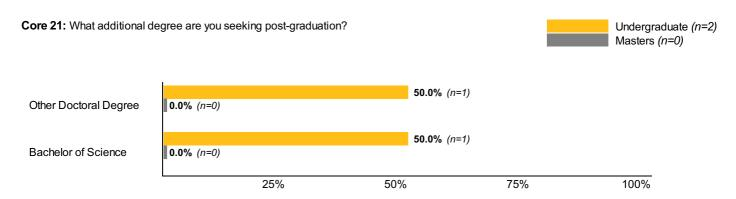
Undergraduate	Masters
n=2	n=0

Engineering 100.0% (n=2) 0.0% (n=0)





Additional Education Enrollment



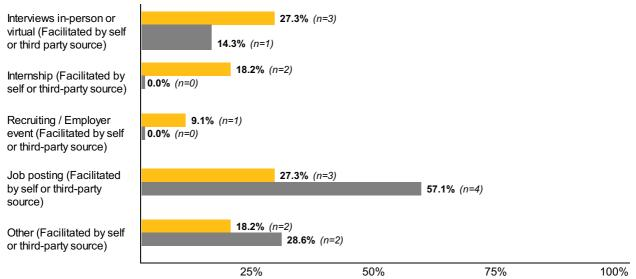
The **Outcomes** Survey



Engagement

Engagement 47: Please indicate the primary job search activity that led to the job you accepted or hold. (Select one)





The **Outcomes** Survey.....



Engagement

Engagement 48: How helpful did you find each of these resources when searching for an occupation?

	Undergraduate n=12	Masters n=7
Career Center Staff = Very Helpful	8.3% (n=1)	0.0% (n=0)
Career Center Staff = Helpful	41.7% (n=5)	0.0% (n=0)
Career Center Staff = Neither Helpful nor Unhelpful	8.3% (n=1)	0.0% (n=0)
Career Center Staff = Unhelpful	8.3% (n=1)	0.0% (n=0)
Career Center Staff = Very Unhelpful	0.0% (n=0)	0.0% (n=0)
Career Center Staff = I have never used this resource	33.3% (n=4)	100.0% (n=7)
Career Center Services = Very Helpful	8.3% (n=1)	0.0% (n=0)
Career Center Services = Helpful	50.0% (n=6)	14.3% (n=1)
Career Center Services = Neither Helpful nor Unhelpful	8.3% (n=1)	0.0% (n=0)
Career Center Services = Unhelpful	8.3% (n=1)	0.0% (n=0)
Career Center Services = Very Unhelpful	8.3% (n=1)	0.0% (n=0)
Career Center Services = I have never used this resource	16.7% (n=2)	85.7% (n=6)
Departmental Faculty / Staff / Services = Very Helpful	16.7% (n=2)	0.0% (n=0)
Departmental Faculty / Staff / Services = Helpful	50.0% (n=6)	0.0% (n=0)
Departmental Faculty / Staff / Services = Neither Helpful nor Unhelpful	0.0% (n=0)	0.0% (n=0)
Departmental Faculty / Staff / Services = Unhelpful	0.0% (n=0)	0.0% (n=0)
Departmental Faculty / Staff / Services = Very Unhelpful	0.0% (n=0)	0.0% (n=0)
Departmental Faculty / Staff / Services = I have never used this resource	33.3% (n=4)	100.0% (n=7)
Other Faculty / Staff / Services = Very Helpful	8.3% (n=1)	0.0% (n=0)
Other Faculty / Staff / Services = Helpful	41.7% (n=5)	0.0% (n=0)

Other Faculty / Staff / Services = Neither Helpful nor Unhelpful	8.3% (n=1)	0.0% (n=0)
Other Faculty / Staff / Services = Unhelpful	0.0% (n=0)	0.0% (n=0)
Other Faculty / Staff / Services = Very Unhelpful	0.0% (n=0)	0.0% (n=0)
Other Faculty / Staff / Services = I have never used this resource	41.7% (n=5)	100.0% (n=7)
Academic Advising Staff / Services = Very Helpful	8.3% (n=1)	0.0% (n=0)
Academic Advising Staff / Services = Helpful	41.7% (n=5)	14.3% (n=1)
Academic Advising Staff / Services = Neither Helpful nor Unhelpful	8.3% (n=1)	0.0% (n=0)
Academic Advising Staff / Services = Unhelpful	0.0% (n=0)	0.0% (n=0)
Academic Advising Staff / Services = Very Unhelpful	0.0% (n=0)	0.0% (n=0)
Academic Advising Staff / Services = I have never used this resource	41.7% (n=5)	85.7% (n=6)
Alumni = Very Helpful	16.7% (n=2)	0.0% (n=0)
Alumni = Helpful	25.0% (n=3)	14.3% (n=1)
Alumni = Neither Helpful nor Unhelpful	16.7% (n=2)	0.0% (n=0)
Alumni = Unhelpful	8.3% (n=1)	0.0% (n=0)
Alumni = Very Unhelpful	0.0% (n=0)	0.0% (n=0)
Alumni = I have never used this resource	33.3% (n=4)	85.7% (n=6)
Family Members = Very Helpful	25.0% (n=3)	14.3% (n=1)
Family Members = Helpful	25.0% (n=3)	28.6% (n=2)
Family Members = Neither Helpful nor Unhelpful	16.7% (n=2)	0.0% (n=0)
Family Members = Unhelpful	0.0% (n=0)	0.0% (n=0)
Family Members = Very Unhelpful	0.0% (n=0)	0.0% (n=0)
Family Members = I have never used this resource	33.3% (n=4)	57.1% (n=4)
Bosses / Co-workers / Supervisors = Very Helpful	16.7% (n=2)	14.3% (n=1)
Bosses / Co-workers / Supervisors = Helpful	33.3% (n=4)	28.6% (n=2)
Bosses / Co-workers / Supervisors = Neither Helpful nor Unhelpful	16.7% (n=2)	0.0% (n=0)
Bosses / Co-workers / Supervisors = Unhelpful	0.0% (n=0)	0.0% (n=0)
Bosses / Co-workers / Supervisors = Very Unhelpful	0.0% (n=0)	0.0% (n=0)
Bosses / Co-workers / Supervisors = I have never used this resource	33.3% (n=4)	57.1% (n=4)


Professional Contacts / Organizations = Very Helpful	33.3% (n=4)	14.3% (n=1)
Professional Contacts / Organizations = Helpful	33.3% (n=4)	28.6% (n=2)
Professional Contacts / Organizations = Neither Helpful nor Unhelpful	0.0% (n=0)	0.0% (n=0)
Professional Contacts / Organizations = Unhelpful	0.0% (n=0)	0.0% (n=0)
Professional Contacts / Organizations = Very Unhelpful	0.0% (n=0)	0.0% (n=0)
Professional Contacts / Organizations = I have never used this resource	33.3% (n=4)	57.1% (n=4)
Peers = Very Helpful	33.3% (n=4)	28.6% (n=2)
Peers = Helpful	41.7% (n=5)	28.6% (n=2)
Peers = Neither Helpful nor Unhelpful	0.0% (n=0)	0.0% (n=0)
Peers = Unhelpful	0.0% (n=0)	0.0% (n=0)
Peers = Very Unhelpful	0.0% (n=0)	0.0% (n=0)
Peers = I have never used this resource	25.0% (n=3)	42.9% (n=3)

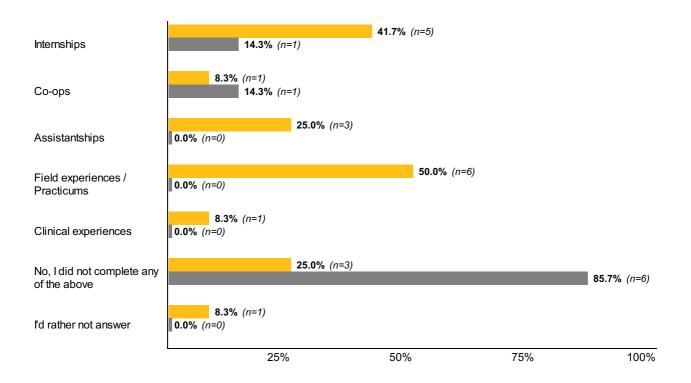




Engagement

Experiential 49: Did you complete any of the following while working on your degree? (Select all that apply)









Experiential 51: How many internships did you complete?

	Undergraduate <i>n</i> =5	Masters n=1
1	40.0% (n=2)	100.0% (n=1)
2	20.0% (n=1)	0.0% (n=0)
3	20.0% (n=1)	0.0% (n=0)
4	20.0% (n=1)	0.0% (n=0)
5	0.0% (n=0)	0.0% (n=0)
More than 5	0.0% (n=0)	0.0% (n=0)






Experiential 52: Please indicate if these experiences were full or part-time. (Select all that apply)

	Undergraduate n=5	Masters n=1
Full-time	60.0% (n=3)	100.0% (n=1)
Part-time	40.0% (n=2)	0.0% (n=0)







(Paid)

For academic credit and experience (Paid)

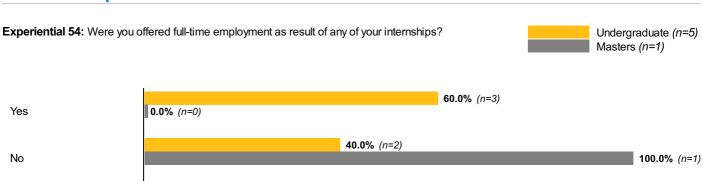
0.0% (n=0)





100%

Internships



50%

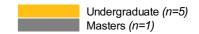
75%

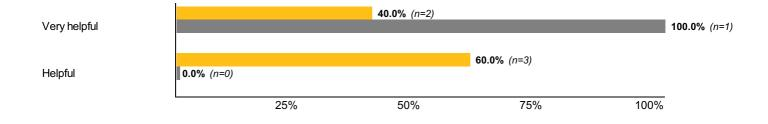
25%





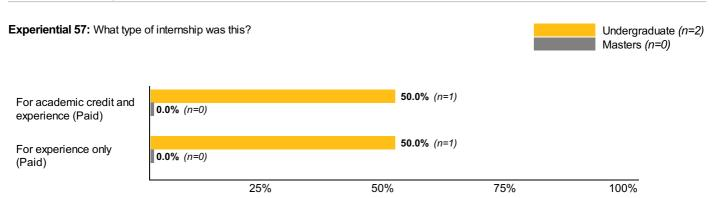
Experiential 55: Overall, how helpful were your internships in preparing you for the workplace/your career?















Experiential 58: How many co-ops did you complete?

	Undergraduate n=1	Masters n=1
1	100.0% (n=1)	100.0% (n=1)
2	0.0% (n=0)	0.0% (n=0)
3	0.0% (n=0)	0.0% (n=0)
4	0.0% (n=0)	0.0% (n=0)
5	0.0% (n=0)	0.0% (n=0)
More than 5	0.0% (n=0)	0.0% (n=0)





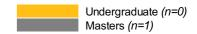
Experiential 59: Please indicate if these experiences were full or part-time. (Select all that apply)

	Undergraduate n=1	Masters n=1
Full-time	0.0% (n=0)	100.0% (n=1)
Part-time	100.0% (n=1)	0.0% (n=0)





Experiential 60: What types of co-ops did you complete? (Select all that apply)

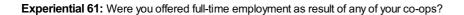


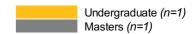
Rotating co-op

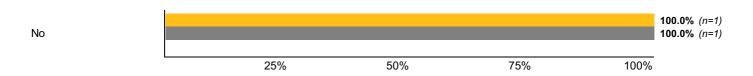
















100%

Co-ops



50%

75%

25%





Experiential 72: How many assistantships did you complete?

	Undergraduate n=3	Masters n=0
1	66.7% (<i>n</i> =2)	0.0% (n=0)
2	0.0% (n=0)	0.0% (n=0)
3	33.3% (n=1)	0.0% (n=0)
4	0.0% (n=0)	0.0% (n=0)
5	0.0% (n=0)	0.0% (n=0)
More than 5	0.0% (n=0)	0.0% (n=0)



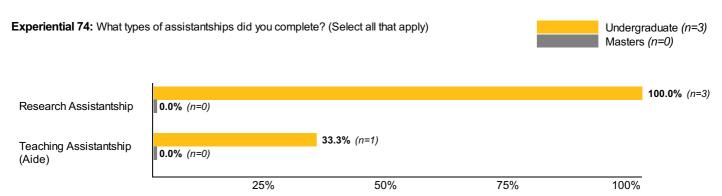


Experiential 73: Please indicate if these experiences were full or part-time. (Select all that apply)

	Undergraduate n=3	Masters n=0
Part-time	66.7% (n=2)	0.0% (n=0)
Full-time	33.3% (n=1)	0.0% (n=0)









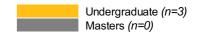




25%

50%

75%



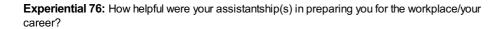
100%

No 0.0% (n=0)

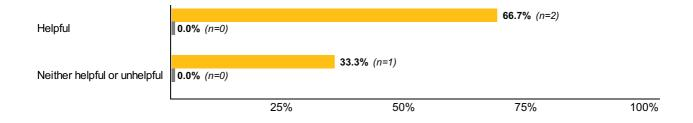
100.0% (n=3)















Field Experience / Practicum

Experiential 79: How many field experiences or practicums did you complete?

	Undergraduate n=6	Masters n=0
1	50.0% (n=3)	0.0% (n=0)
2	16.7% (n=1)	0.0% (n=0)
3	0.0% (n=0)	0.0% (n=0)
4	16.7% (n=1)	0.0% (n=0)
5	16.7% (n=1)	0.0% (n=0)
More than 5	0.0% (n=0)	0.0% (n=0)





Field Experience / Practicum

Experiential 80: Please indicate if these experiences were full or part-time. (Select all that apply)

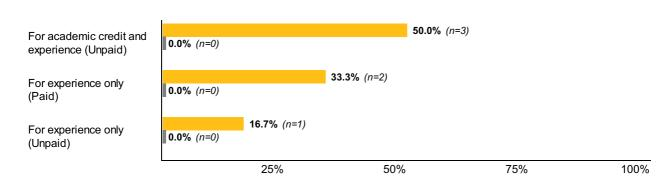
	Undergraduate n=6	Masters n=0
Full-time	66.7% (n=4)	0.0% (n=0)
Part-time	33.3% (n=2)	0.0% (n=0)





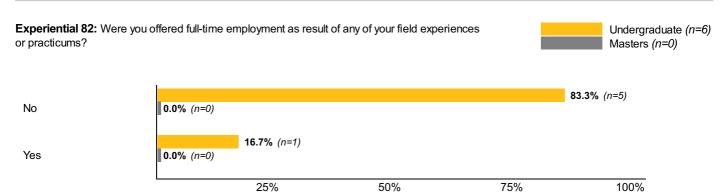
Experiential 81: What types of field experiences or practicums did you complete? (Select all that apply)





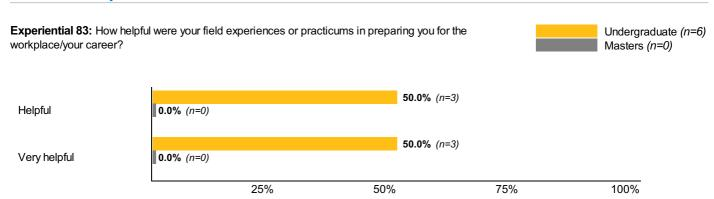






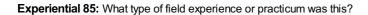












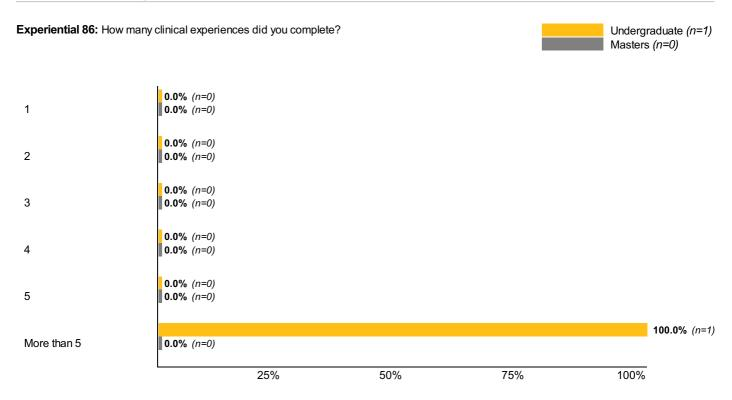


For experience only (Paid)



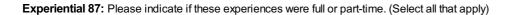


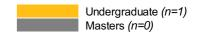













Part-time









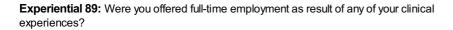


For academic credit and experience (Unpaid)









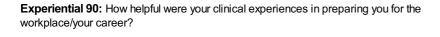














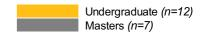
Very helpful

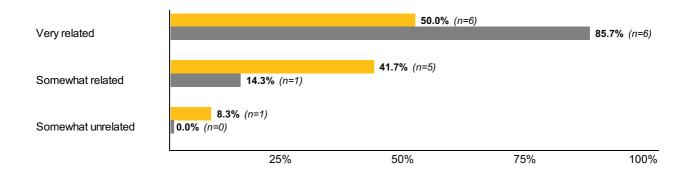






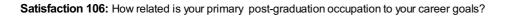
Satisfaction 105: How related is your primary post-graduation occupation to your program/area of study?

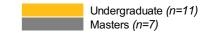


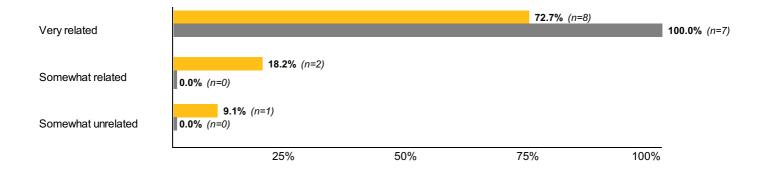











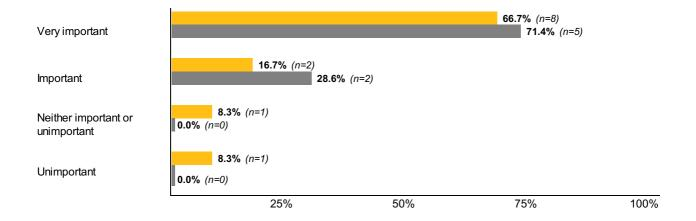






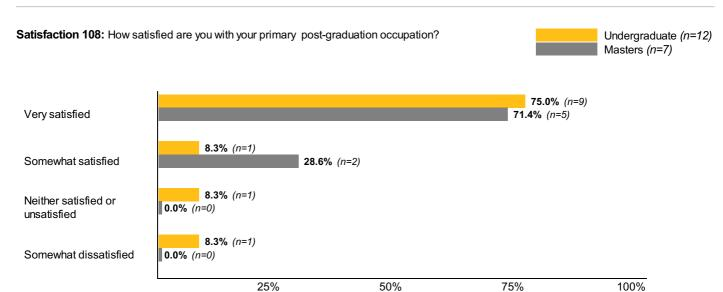
Satisfaction 107: How important to you is it that your primary post-graduation occupation or career is related to your program/area of study?















Motivation

Motivation 109: Which of these best describes your situation before beginning the degree you recently completed? (Select all that apply)

	Undergraduate n=12	Masters n=6
Working full-time	41.7% (n=5)	83.3% (n=5)
Recently completed high school or GED	50.0% (n=6)	0.0% (n=0)
Recently completed post-secondary education	8.3% (n=1)	16.7% (n=1)
Self-employed	8.3% (n=1)	0.0% (n=0)
Caring for children or other family	8.3% (n=1)	0.0% (n=0)
Working part-time	0.0% (n=0)	16.7% (n=1)





Motivation

Motivation 110: What was your primary motivation when beginning the degree you recently completed?

	Undergraduate <i>n</i> =12	Masters n=7
Employment opportunities	41.7% (n=5)	28.6% (n=2)
Income potential	25.0% (n=3)	14.3% (n=1)
Personal enrichment	0.0% (n=0)	42.9% (n=3)
Impact on society	16.7% (<i>n</i> =2)	0.0% (n=0)
Other	16.7% (n=2)	0.0% (n=0)
Professional prestige	0.0% (n=0)	14.3% (n=1)





Motivation

Motivation 111: What was your primary motivation when finishing the degree you recently completed?

	Undergraduate n=12	Masters n=7
Job satisfaction	41.7% (n=5)	0.0% (n=0)
Employment opportunities	33.3% (<i>n=4</i>)	14.3% (n=1)
Personal enrichment	8.3% (n=1)	28.6% (n=2)
Income potential	8.3% (n=1)	28.6% (n=2)
Professional prestige	0.0% (n=0)	28.6% (n=2)
Impact on society	8.3% (n=1)	0.0% (n=0)

The **Outcomes** Survey...



Motivation

Motivation 112: How helpful was your degree in allowing you to affect each of the following outcomes? Please rate each option from "Very Unhelpful" to "Very Helpful."

	Undergraduate n=12	Masters n=7
Employment opportunities = Very Helpful	41.7% (n=5)	71.4% (n=5)
Employment opportunities = Helpful	50.0% (n=6)	28.6% (n=2)
Employment opportunities = Neither Helpful nor Unhelpful	0.0% (n=0)	0.0% (n=0)
Employment opportunities = Unhelpful	8.3% (n=1)	0.0% (n=0)
Employment opportunities = Very Unhelpful	0.0% (n=0)	0.0% (n=0)
Employment opportunities = Have not yet formed opinion	0.0% (<i>n=0</i>)	0.0% (n=0)
Impact on society = Very Helpful	33.3% (n=4)	0.0% (n=0)
Impact on society = Helpful	25.0% (<i>n</i> =3)	57.1% (n=4)
Impact on society = Neither Helpful nor Unhelpful	16.7% (<i>n</i> =2)	28.6% (n=2)
Impact on society = Unhelpful	0.0% (n=0)	0.0% (n=0)
Impact on society = Very Unhelpful	0.0% (n=0)	0.0% (n=0)
Impact on society = Have not yet formed opinion	25.0% (<i>n</i> =3)	14.3% (n=1)
Income potential = Very Helpful	41.7% (<i>n</i> =5)	28.6% (n=2)
Income potential = Helpful	41.7% (<i>n</i> =5)	28.6% (n=2)
Income potential = Neither Helpful nor Unhelpful	16.7% (<i>n</i> =2)	42.9% (n=3)
Income potential = Unhelpful	0.0% (<i>n=0</i>)	0.0% (n=0)
Income potential = Very Unhelpful	0.0% (n=0)	0.0% (n=0)
Income potential = Have not yet formed opinion	0.0% (n=0)	0.0% (n=0)
Job satisfaction = Very Helpful	41.7% (n=5)	28.6% (n=2)
Job satisfaction = Helpful	33.3% (<i>n=4</i>)	42.9% (n=3)

Job satisfaction = Neither Helpful nor Unhelpful	8.3% (n=1)	28.6% (n=2)
Job satisfaction = Unhelpful	8.3% (n=1)	0.0% (n=0)
Job satisfaction = Very Unhelpful	0.0% (n=0)	0.0% (n=0)
Job satisfaction = Have not yet formed opinion	8.3% (n=1)	0.0% (n=0)
Personal enrichment = Very Helpful	58.3% (n=7)	57.1% (n=4)
Personal enrichment = Helpful	25.0% (n=3)	42.9% (n=3)
Personal enrichment = Neither Helpful nor Unhelpful	16.7% (n=2)	0.0% (n=0)
Personal enrichment = Unhelpful	0.0% (n=0)	0.0% (n=0)
Personal enrichment = Very Unhelpful	0.0% (n=0)	0.0% (n=0)
Personal enrichment = Have not yet formed opinion	0.0% (n=0)	0.0% (n=0)
Professional prestige = Very Helpful	41.7% (n=5)	71.4% (n=5)
Professional prestige = Helpful	41.7% (n=5)	28.6% (n=2)
Professional prestige = Neither Helpful nor Unhelpful	16.7% (n=2)	0.0% (n=0)
Professional prestige = Unhelpful	0.0% (n=0)	0.0% (n=0)
Professional prestige = Very Unhelpful	0.0% (n=0)	0.0% (n=0)
Professional prestige = Have not yet formed opinion	0.0% (n=0)	0.0% (n=0)